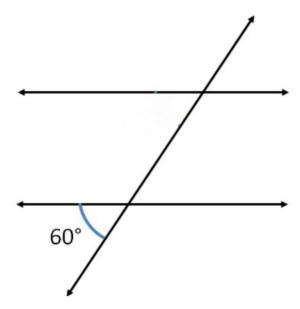
**TIME:40 Minutes** 

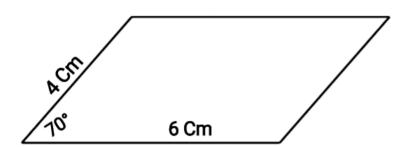
## **MATHEMATICS**

**MARK:25** 

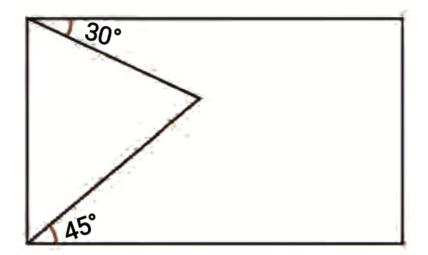
1) Find the all angles in the figure



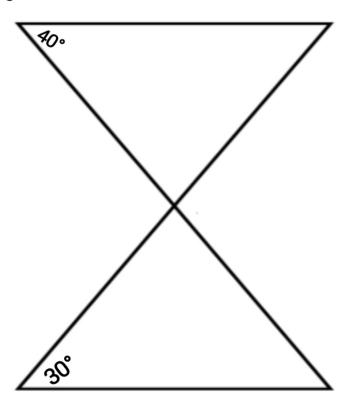
2) Draw the parallelogram below with the given measures .Calculate other three angles



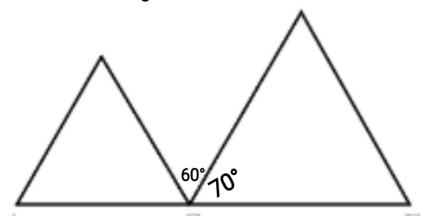
3) Calculate the angles of the triangle in the figure



4) The top and bottom lines in the figure are parallel. Calculate the all angles in the triangles



5) The left and right side of the large triangle are parallel to the left and right side of the small triangle



Calculate the all angles in two triangles