

The leaf too has to say Class-4



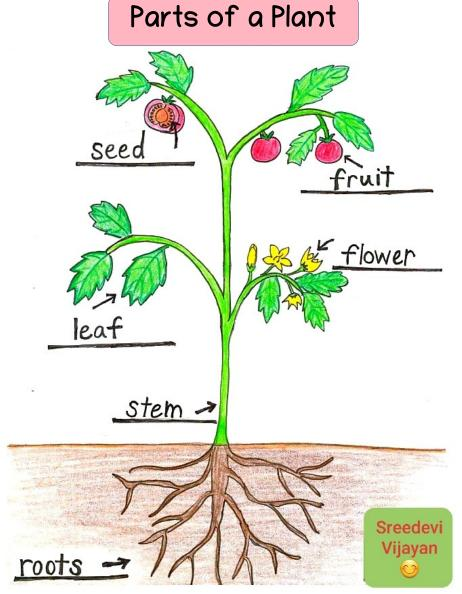
Prepared by :

Sreedevi Vijayan GUPS Akathethara Palakkad









Root: Fix the plant firmly in the soil. Absorbs water and minerals from the soil.

Stem: Supports the plant. Transports absorbed water and minerals to different parts.

• Leaf: Prepares food for the plant by photosynthesis.

Flower: Helps in reproduction.

Fruit: Protects the seed:

Seed: Helps in the germination of new plant.

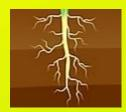


Roots - Two types



Tap root







The root system consisting of a large tap root that arises from the base of the stem and small branches growing from it is called tap root system

The root system consisting of a cluster of similar roots growing from the base of the stem is called fibrous root system

Difference between taproot system & fibrous root system

Tap root system	Fibrous root system			
The state of the s				
There is a main root (tap root).	There is no main root.			
 The main root grows from the base of the stem and large number of small roots (branch roots) grow from the main root. 	All the roots grow from the base of the stem and there is no branch root .			
The main root is thick and long.	 All roots are thin and they are of same size. 			
It grows deep into the soil.	It doesn't grow deep into the soil.			
It is difficult to uproot.	It is easy to uproot.			
• Examples: Roots of Mango tree, Neem tree, Banyan tree, Jack tree, Tamarind tree, Teak, Tulsi, Brinjal, Papaya, Carrot, Beetroot, Chilly, Mustard, Groundnut, Coriander, Pea, Turnip. Jasmine, Hibiscus, Rose	• Examples: Roots of Coconut tree, Arecanut tree, Palm tree, Date palm tree, Sugarcane, Bamboo, Grass, Banana Plant, Paddy, Wheat, Maize, Millet, Onion, Ginger, Corn, Garlic, Yam, Turmeric, Ramacham			







Venation in leaves – Two types



Reticulate Venation







The network-like venation in leaves is called reticulate venation

The parallel arrangement of veins in leaves is called parallel venation

Difference between reticulate venation & parallel venation

Reticulate Venation Parallel Venation • There is a main vein. • There is no main vein. • The main vein in the • All the veins start middle of the leaf, from the leaf stalk starts from the stalk and join at the tip. and ends at the tip. Network-like • Parallel arrangement arrangement of veins. of veins. It is difficult to • It is easy to tear the tear the leaves. leaf. Leaves are generally Leaves are generally short and broad. long and narrow. • Examples: Leaves of • Examples: Leaves of Mango tree, Neem tree, Coconut tree, Arecanut tree, Palm tree, Date Banyan tree, Jack palm tree, Bamboo, tree, Tamarind tree, Grass, Banana Plant, Teak, Tulsi, Brinjal, Pea, Papaya, Carrot, Paddy, Wheat, Maize, Millet, Onion, Ginger, Beetroot, Chilly, Garlic, Turmeric, Yam, Mustard, Turnip, Rose Coriander, Hibiscus, Sugarcane, Ramacham, ... Jasmine, Groundnut...

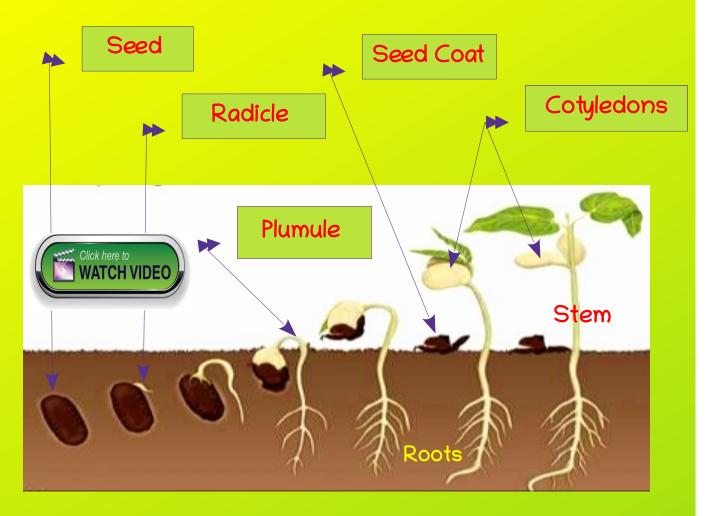







Different stages of germination of a pea seed





Different stages of germination of a paddy grain







Radicle

The part that comes out **first** from the seed is called **radicle**.
The radicle grows **downwards** and forms the **root** of the plant.

Plumule

The part that comes out **second** from the seed is called **plumule**. The plumule grows **upwards** and forms the **stem** of the plant.



<u>Cotyledons</u>

The thick leaf-like part
seen in the plumule
is called the cotyledon.
The cotyledon stores the food
required for the
germination of a seed.





Plants - Two types







Dicots



Plants having only one cotyledon are called monocotyledonous plants (Monocots)



Plants having two cotyledons are called dicotyledonous plants (Dicots)




Difference between monocots & dicots



Monocotyledonous Plants Dicotyledonous Plants (Monocots)

(Dicots)





- Have only one cotyledon.
- Have parallel venation in leaves.
- Have fibrous root system.
- The outer part of the stem is harder.
- Examples:

Coconut tree, Arecanut tree, Palm tree, Date palm tree, Bamboo, Grass, Banana Plant, Paddy, Wheat, Maize, Millet, Yam, Onion, Ginger, Garlic, Turmeric, Sugarcane, Ramacham,...

- Have two cotyledons.
- Have reticulate venation in leaves.
- Have tap root system.
- The inner part of the stem is harder.
- Examples:

Mango tree, Neem tree, Banyan tree, Jack tree, Tamarind tree, Teak, Tulsi, Brinjal, Mustard, Papaya, Carrot, Turnip, Beetroot, Chilly, Rose Coriander, Hibiscus, Ixora Jasmine, Groundnut, Pea,...

Plant	Root System	Venation	No. of Cotyledons	
Ramacham	Fibrous root	Parallel venation	1	
Groundnut	Tap root	Reticulate venation	2	
Arecanut tree	Fibrous root	Fibrous root Parallel venation		
Mango tree	Tap root Reticulate venation		2	
Coconut tree	Fibrous root Parallel venation		1	
Teak	Tap root	Reticulate venation	2	
Date Palm tree	Fibrous root Parallel venation		1	
Tulsi	Tap root	Tap root Reticulate venation		
Paddy	Fibrous root	Parallel venation	1	
Jack tree	Tap root Reticulate venation		2	
Grass	Fibrous root	Parallel venation	1	
Banyan tree	Tap root	Reticulate venation	2	
Wheat	Fibrous root	Parallel venation	1	
Chilly	Tap root	Reticulate venation	2	
Palantain (Banana Plant)	Fibrous root	Parallel venation	1	
Hibiscus	Tap root	Reticulate venation	2	
Palm tree	Fibrous root	Parallel venation	1	
Pea	Tap root	Reticulate venation	2	
Bamboo	Fibrous root	Parallel venation	1	
Tamarind tree	Tap root	Reticulate venation	2	
Garlic	Fibrous root	Parallel venation	1	
Beetroot	Tap root	Reticulate venation	2	
Maize (Corn)	Fibrous root Parallel venation		1	
Mustard	Tap root	Reticulate venation	2	
Yam	Fibrous root	Parallel venation	1	
Brinjal	Tap root	Reticulate venation	2	
Onion	Fibrous root	Parallel venation	1	
Carrot	Tap root	Reticulate venation	2	
Millet	Fibrous root	Parallel venation	1	
Papaya	Tap root	Reticulate venation	2	
Sugarcane	Fibrous root	Parallel venation	1	
Jasmine	Tap root	Reticulate venation	2	
Ginger	Fibrous root	Parallel venation	1	
Turnip	Tap root	Reticulate venation	2 #	
GIGGLES				

SBOODEVI VIJA



Project - Format



Germination of Seed - Different stages of Growth

- Introduction: There are different types of plants around us.

 They all differ in their root system, venation and the number of cotyledons. Here, I am doing this project to find, whether there is any relationship between the root system, venation and the number of cotyledons in plants.
- Problem faced: Is there any relationship between venation, root system, and the number of cotyledons in plants?
- My guess: There is a relation between root system, venation and the number of cotyledons in plants.
- Materials required: Open necked glass tumblers, cotton, paper & seeds (I took 6 different types of seeds such as green gram, paddy, pea, wheat, mustard & maize)





Procedure: Fold the paper and place it inside the glass tumbler.
 Place wet cotton between the tumbler and the paper.
 Place soaked seeds inside the cotton.
 Keep the cotton moist, everyday.

 My observations: I observed the different stages of (Findings) germination of these seeds, every

germination of these seeds, everyday. The part called radicle came out first from the seed. The part called plumule came out next from the seed. Also, I could see that the radicle grew downwards and formed the root of the plant. The plumule grew upwards and formed the stem of the plant. A thick leaf like part called cotyledon was seen in each germinating seed. At the same time, I noticed that some seeds have only one cotyledon and some others have two cotyledons. I also noticed that their root system and venation in leaves also differ. Some of them have a thick tap root and network-like venation in leaves. Some others have a cluster of thin fibrous like roots and parallel venation in leaves.



· Analysis Table:

Sl.No	Name of the Seed	Tap Root		Reticulate Venation		Two Cotyle- dons	One Cotyle- don
1	Green Gram	v		~		~	
2	Paddy		V		V		~
3	Pea	V		~		V	
4	Wheat		V		V		~
5	Mustard	V		~		V	
6	Maize		v		v		~

Conclusion/Result:

My guess and findings are the same.

There is a relation between root
system venation and the number of
cotyledons in plants.

- * Plants with one cotyledon, that is monocots, have fibrous root system and parallel venation in leaves.
- * Plants with two cotyledons, that is dicots, have tap root system and reticulate venation in leaves.





Plants



Monocots

Dicots

Parallel Venation Reticulate Venation

Fibrous root

Tap root

Coconut tree, Arecanut tree, Palm tree, Date palm tree, Bamboo, Grass, Banana Plant, Paddy, Wheat, Maize, Millet, Onion, Ginger, Garlic, Turmeric, Yam, Sugarcane, Aloevera Ramacham...

Mango tree, Neem tree, Banyan tree, Jack tree, Tamarind tree, Teak, Tulsi, Brinjal, Pea, Papaya, Carrot, Beetroot, Chilly, Mustard, Turnip, Coriander, Hibiscus, Jasmine, Ixora, Rose, Groundnut..



EVS - Std 4 The leaf too has to say ഇലയ്ക്കുമുണ്ട് പറയാൻ



Click the smileys to view the classes വിക്ടർ <mark>ചാനലി</mark>ലെ ക്ലാസുകൾ കാണാൻ ഇവിടെ ക്ലിക്ക് ചെയ്യുക



Class 1







Class 3



Class 2

Class 5



Class 4

