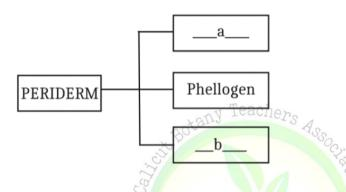
Reg.No Name	FYCBTA22/4
	CONDARY PRE MODEL EXAMINATION
(M	Part – III BIOLOGY ART – A: BOTANY Maximum: 30 Scores) tomy of flowering plants Time: I Hou Cool-off time: 10 Minutes
Answer any seven questions from	PART I m 1 to 10. Each carries 1 score. (7x1=7)
1. What are trichomes?	stany Teachers Assoc
2. Phloem of Angiosperms contain	ins sieve tubes and companion cells. ains and
3. Observe the relationship betwee <i>Parenchyma:</i> storage <i>Sclerenchyma:</i>	een first two terms and fill in the blank:
4. The parenchyma cells which li	e between the xylem and the phloem in root are called
5. Choose the correct answer:- All tissues on the inner side of (a) Pericycle (b) Vascular bundle	the endodermis constitute (c) Stele (d) Pith
6. Choose the correct answer:- Vascular bundles which have c (a) Closed vascular bundle (c) Radial vascular bundle	cambium between xylem and phloem is (b) <i>Open vascular bundle</i> (d) <i>Peripheral vascular bundle</i>
7. Fill in the blank Companion cells are closely as	sociated with

8. Identify the simple tissues (a) and (b) given below



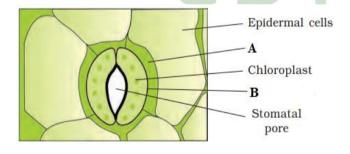
9. Complete the flow chart given below



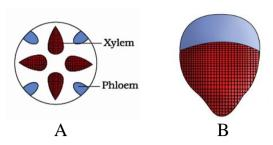
10. What are the two complex tissues present in plants?

PART II Answer any seven questions from 11 to 20. Each carries 2 scores. (7x2=14)

10. Diagrammatic representation of stoma is given below.



- (a) Label A and B.
- (b) What is the function of stomata in plants?
- 12. Observe the diagrams given below.
 - (a) Identify the type of vascular bundles A and B.
 - (b) Differentiate A and B.



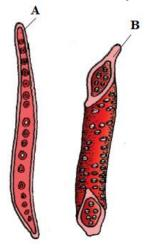
- 13. Differentiate between *heart wood* and *sap wood*.
- 14. Xylem is composed of four different kinds of elements. Name the four elements of xylem.
- 15. In temperate regions, *spring wood* and *autumn wood* are formed and they constitute an annual ring.

Explain the formation of spring wood and autumn woods in plants.

16. Match the following columns A and B

A	В
a) Lenticels	i) Pectin
b) Collenchyma	ii) Casparian strips
c) Endodermal cells	iii) Lignin
d) Sclereids	iv) Exchange of gases

- 17. Distinguish between endarch and exarch conditions in xylem.
- 18. (a) Identify the cells A and B given below
 - (b) Which cell given below is absent in Gymnosperms?



19. Observe the terms given below:-

[Xylem, Root hairs, Pith, Stomata, Trichomes, Phloem, Cambium, Bulliform cells] Identify the structures seen in epidermal tissue system.

20. Following are the features in the T.S of a plant part:

- (a) More than six radial vascular bundles
- (b) Parenchymatous homogenous cortex
- (c) Large pith
- (d) Epidermis with root hairs
- (e) Pericycle
- (f) Endodermis with casperian strips

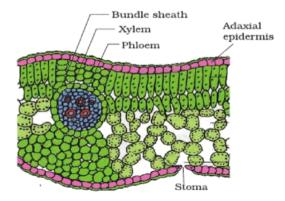
 Teachers
- (i) Identify the plant.
- (ii) Re- arranges the features in their correct order from periphery to the centre.

PART III

Answer any three questions from 21 to 25. Each carries 3 scores.

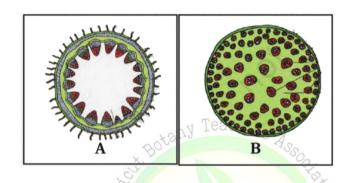
(3x3=9)

- 21.(a) Define bark
 - (b) Name any two tissue type in bark.
- 22. Diagram of T.S of a plant part is given below.

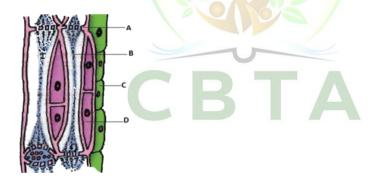


- (a) Identify the specimen.
- (b) Write any two features of the mesophyll cells of the given figure.

- 23. Formation of *cambial ring* is the first event of secondary growth in dicot plants.
- (a) Explain the formation of *cambial ring* in dicot plants.
- (b) Name the tissues produced by *cambial ring* in dicot plants.
- 24. T.S. of specimens A and B are given below:
- (a) Identify the specimens A and B.
- (b) Write any two anatomical differences between A and B.



25. Observe the diagram given below:



- (a) Identify the tissue.
- (b) Label the parts A, B, C and D.

