



BIOLOGY

Instructions:

- * First 15 minutes Cool off time
- * Answer 4 questions from Part-I(A)
- * Answer 1 questions from Part-II(A)
- * Answer **3** questions from **Part-III(A)**
- * Answer 2 questions from Part-IV(A)
- * Answer 1 questions from Part-V
- * Answer **3** questions from **Part-I(B)**
- * Answer 1 questions from Part-II(B)
- * Answer 1 questions from Part-III(B)
- * Answer 1 questions from Part-IV(B)

PART-I (A)

(Answer any 4 questions)

Analyse the word pair relationship and find out the missing word: $(2 \times 1 = 2)$

1) Rodhopsin: Rode cell;: Cone cell

2) AIDS: HIV; Malaria:

Find the odd one and write the common feature of others: $(2 \times 1 = 2)$

- 3) Medulla oblongata, central canal, cerebellum, hypothalamus
- 4) Cochlea, ear ossicle, vestibule, tympanum

Rerrange the following terms in correct sequence considering any scientific basis

5) DNA, Cell, Gene, Chromosome, Nucleus

(2X1 = 2)

6) Tympanum, Hair cells, Oval window, Cochlea, Ear ossicle

PART-I (B)

(Answer all the **3** questions)

Correct the statement by changing the underlined part : $(2 \times 1 = 2)$

- 7) In the process of blood clotting prothrombin in plasma reacts with <u>fibrinogen</u> to form thrombin.
- 8) The rise in body temperature increases the rate of multiplication of pathogens

Select the most appropriate answer from the given choices: $(1 \times 1 = 1)$

9) A hormone secreted by medulla of Adrenal gland (Cortisol, Epinephrine, Aldosterone, Sex hormone)

PART-II(A)

10. Name the part of eye which perform the following functions? $(4 \times 1)/2 = 2$

Function	Part of eye
* protects the anterior part of eye from being dry	*
* refracts light rays to focus on retina	*
* alter the curvature of lens	*
* transmits impulses from retina to the brain	*

PART-II(B)

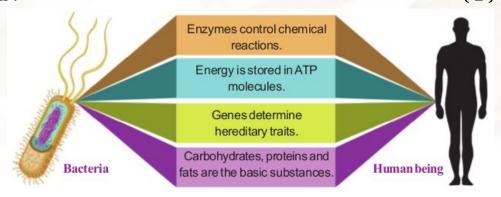
(Answer any 1 question)

11. Observe the picture



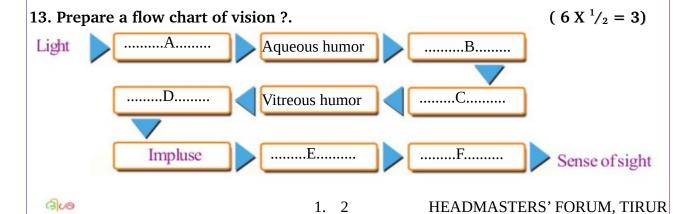
(2X1=2)

- a) Identify the logo?
- b) Write down any two findings of the project related with this logo?
- 12. Analyse the close resemblances in the biochemistry and physiology of human beings and Bacteria . Write any two inferences related to the evidences for evolution ? (2)

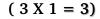


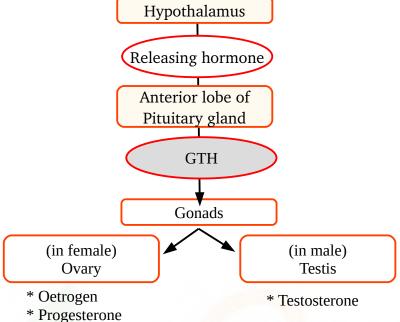
PART-III(A)

(Answer any **3** questions)



14. Analyse the flowchart given below and Replace the hormone 'GTH' with 'ACTH'





15. Tabulate the following activities suitably

$$(6 X^{1}/_{2} = 3)$$

- * Stimulate other defense cells of the body.
 * Destroy cancer cells.
- * Neutralise the toxin of the antigens.
 * Destroy the cells affected by virus.
- * Destroy the pathogens by stimulating other white blood cells.
- * Destroy the bacteria by disintegrating their cell membrane.

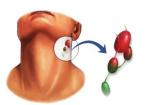
Activities of B-Lymphocytes	Activities of T-Lymphocytes
	President of the second of the

16. Complete the table of proteins prepared by Genetic engineering? ($3 \times 1 = 3$)

Protein required for treatment	Usage
	Treatment of viral diseases
	To reduce pain
Somatotropin	

PART-III(B)

17. Observe these pictures and answer the following questions: $(3 \times 1 = 3)$





- a) These pictures indicate a disease. Which is the disease?
- b) Write the name of bacteria that causes this disease?
- c) What are the major symptoms of this disease?

PART-IV(A)

(Answer any 2 questions)

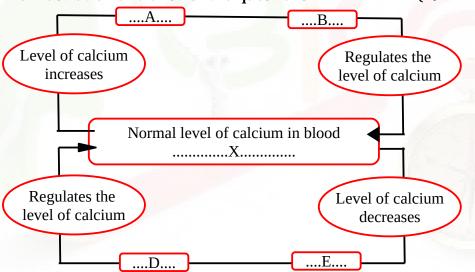
18. Observe the picture:



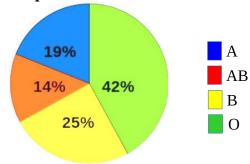
(4X1=4)

- a) Identify the Microorganism?
- b) How does this pathogen affects our immune system?
- c) Write any two methods of transmission of this disease?
- 19. Observe the illustration and answer the questions

(4X1=4)



- a) What is the normal level of calcium ('X') in blood?
- b) Name the glands denoted by 'A' and 'E'
- c) Name the hormones denoted by 'B' and 'D'
- d) Write any one function of the hormone 'B'
- 20. The pie diagram shows the blood group of the people of a particular locality. Analyse it and answer the questions. $(4 \times 1 = 4)$



300

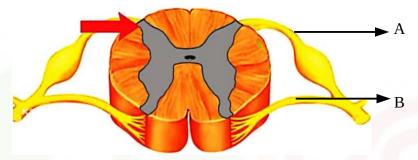
1. 4 HEADMASTERS' FORUM, TIRUR

- a) What is the percentage of blood group having both the antibodies 'a' and 'b'?
- b) What is the percentage of blood group having only the antigen 'B'?
- c) What is the percentage of blood group having only the antibody 'b'?
- d) What is the percentage of blood group in which both the antibodies 'a' and 'b' are absent ?

PART-IV(B)

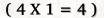
(Answer any 1 question)

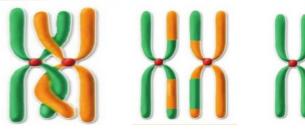
21. Observe the diagram and answer the following questions: (4)



- a) label the parts 'A' and 'B'?
- b) Which is the branch of spinal nerve that carry impulses in to the spinal cord?
- c) Which is the tube that seen at middle of spinal cord?
- d) Which is the fluid filled in this part?

22. Observe the illustration:



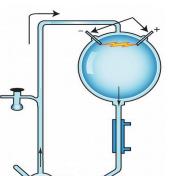


- a) Identify the process.
- b) Re-arrange them in correct order.
- c) At which situation this process is taking place?
- d) What is the role of this process in causing variations?

PART-V

(Answer any 1 question)

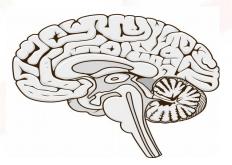
23. Analyse the experiment setup given below:



(5)

- a) Who conducted this experiment?
- b) Name four inorganic gasses used in the glass flask?
- c) What type of organic molecules are obtained in the 'U' tube?
- e) Which hypothesis was proved by this experiment?

24. Copy the diagram of Brain and label the following parts by writing their names (5)



- a) Part which controls involuntary movements.
- b) Part which acts as relay station of impulses.
- c) Part that helps in the maintenance of homeostasis.
- d) Part that maintain body equilibrium.





BLUE PRINT

	Type of Questions					
Unit	Objective Type (Score-1)	Very Short Answer (Score-2)	Short Answer (Score-3)	Long Answer (Score-4)	Essay Type (Score-5)	Total Questions
1	1			1	1	3
2	3	1	1			5
3	1		1	1		3
4	1		1	1		3
5	2		1	1		4
6	1			1		2
7		1	1			2
8		1			1	2
Total	9	3	5	5	2	24

Weightage to the Units			
Unit	Score	%	
1	10	17	
2	8	13	
3	8	13	
4	8	13	
5	9 15		
6	5	8.5	
7	5 8.5		
8	7 12		
Total	60	100 %	

Weightage to type of questions			
Questions Type	Score	%	
Objective Type	9	15	
Very Short Answer	6	10	
Short Answer	15	25	
Long Answer	20	33	
Essay Type	10	17	
Total	60	100 %	

