

CHAPTER 1 The World of Designing

Click here to view the video lesson

- 1. What are the job prospects in Graphic designing ?
- 2. Observe the banner. What are the things included in the banner of the coffee shop ?



- A logo(A picture of a cup and saucer with tea.)
- 3. Observe the logo. Which are the drawings needed to complete the logo ?



- •
- •
- Text in a curve
- Steaming tea

4. What is the option to remove border of the inkscape canvas ?

a. Object \rightarrow Fill and stroke	b. File \rightarrow Document properties
c. Path \rightarrow diference	d. View → Show/Hide

5. Which is the option used to give radial gradient ?

a. Object \rightarrow Fill and stroke	b. Edit \rightarrow Clone
c. Object \rightarrow Fill and stroke	d. Object \rightarrow transform

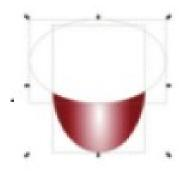
6. Which keys in the keyboard are used to resize an object proportionately while dragging ?

7. Which is the option used to place the base of the cup below all other objects ? Select the oval(base) → Object →

8. What is the option used to combine diferent objects ?

a. Object → Fill	b. Edit \rightarrow Clone
c. Object → Group	d. Edit → Duplicate

9. Which is option used to remove the area that is common to both objects ?



Select both objects \rightarrow \rightarrow

10. Which tool is used to blur an object ?

Object \rightarrow