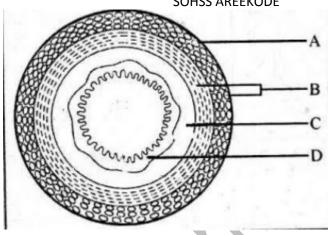
Chapter-05 **DIGESTION AND ABSORPTION**

Each question carry one score

- 1. Write down the dental formula of adult human being?
- This 2. In human, dentiton is heterodnt. condition means.
 - a)Presence of two types of teeth
 - b) presence of two sets of teeth
 - c) presence of different types of teeth
 - d) teethes are placed in socket of jaw bone
- 3. Which of the following layers of alimentary canal contain smooth muscle
 - a)Serosa b)Muscularis
 - c)Submucosa d)Mucosa
- 4. Which of the following is an inactive enzyme in pancreatic juice
 - a)Amylase b)Lipase
 - c)Trypsinogen d)Nuclease
- 5. Goblet cells of intestinal mucosa secrete......
 - a)Saliva b)Bile juice
 - c)Mucus d)Lymph
- 6. Vomit centre is located in.....
 - a)cerebrum b)Cerebellum
 - c)Medulla d)Thalamus
- 7. What are the functions of goblet cells?
- 8. How many teethes an adult have in his upper jaw
 - a)16 b)32 c)8 d)20
- 9. One of the following is not a common disorder associated with digestive system a)Tetanus b)Diarrhoea c)Jaundice d)Dysentery

Each question carry two score

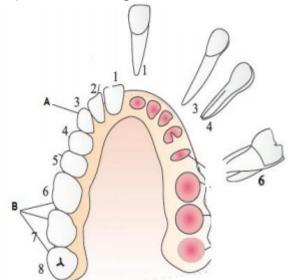
- 10. Distinguish between constipation and indigestion. Mention their major causes
- 11. Explain the following terms
 - a)Thecodont
 - b)Diphyodont
 - c)Heterodont
- 12. Observe the diagram of transverse section of human gut



- a)Label A,B,C and D
- b) Write any two structural modifications of mucosa at different parts of gut'
- 13. Give one word for the following.
 - a) Presence of 2 sets of teeth in the life time.
 - b) Teeth are present in socket of Jaw bone
- 14. . Certain indicators regarding the layers in the wall of alimentary canal are given. Name the layer against the indicator
 - a)Formed of loose connective tissue containing nerves and blood vessels
 - b)Inner most lining forms the ruge in the stomach
 - c)Formed by smooth muscles
 - d)Outermost layer ,made up of mesothelium
- empty stomach contains infoldings. They are the projections of mucosa layer of stomach
 - a)Name such projections in the stomach b)What is its function
- 16. What will happened, if the goblet cells of intestinal mucosa damaged?
- 17. How stomach wall is protected from the action of HCI?
- 18. Write any two enzymes in succus enteriucus?
- 19. The wall of alimentary canal from oesophagus to rectum possesses four layers namely serosa, muscularis, sub-mucosa and mucosa
 - a) Where do you find Smooth muscles from the above layers
 - b) What are the components of serosa and sub mucosa
- 20. How the mucosal epithelium of Stomach is protected from from excoriation by the highly concentrated hydrochloric acid?

NAVAS CHEEMADANS SOHSS AREEKODE

- 21. Doctor told to his patient that, he is suffering from indigestion.
 - a)What are the causes of indigestion? b)Write any other examples for digestive disorder with reason?
- 22. A)Observe the diagram and label A and B



b)Dental formula of permanent teeth in man

is.....

a)2122/2122

b)2123/2123

c)2102/2102

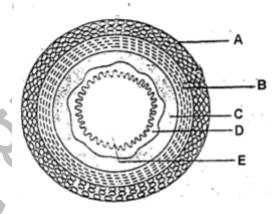
d)2122/2122

- 23. Read the features of cell layers in the wall of human intestine
 - It consist of circular and longitudinal smooth muscle
 - Outer thin layer is formed of mesothelium
 - A layer formed of loose connective tissue and nerves Epithelium with goblet cells to secrete mucus
 - a) Identify the cell layers
- b) Arrange them from inside to outside as seen in the section of intestine
- 24. Fill in the blanks

| Typeof teeth | Total number of teeth in adult |
|--------------|--------------------------------|
| Incisor | 6 |
| canine | |
| Pre molar | , |
| molar | |

Each question carry three score

- 25. The inflammation of the intestinal tract is the most common ailment due to bacterial or viral infections. The infections are also caused by the parasites of the intestine
 - a)Name any two intestinal parasites that cause digestive ailment in Human
 - b) The abnormal frequency of bowel movement and increased liquidity of the faecal discharge is known as
 - c) Write any two reason of indigestion
- 26. Write the three inactive proteolytic enzyme in pancreatic juice ?
- 27. . a)Identify the diagram



b)Label A,B,C,D and E c)Where do you find Gastric gland and intestinal gland from the above diagram

28. Write one word for the following

- a) Human being forms two sets of teeth during their life
- b) Each tooth is embedded in a socket of jaw bone
- c) An adult human has 32 permanent teeth which are of four different types



Click on the logo and watch video lessons