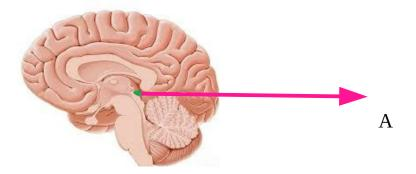


3 CHEMICAL MESSAGES FOR HOMEOSTASIS

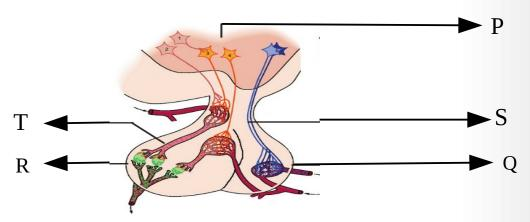


CLASS:18 26/08/201

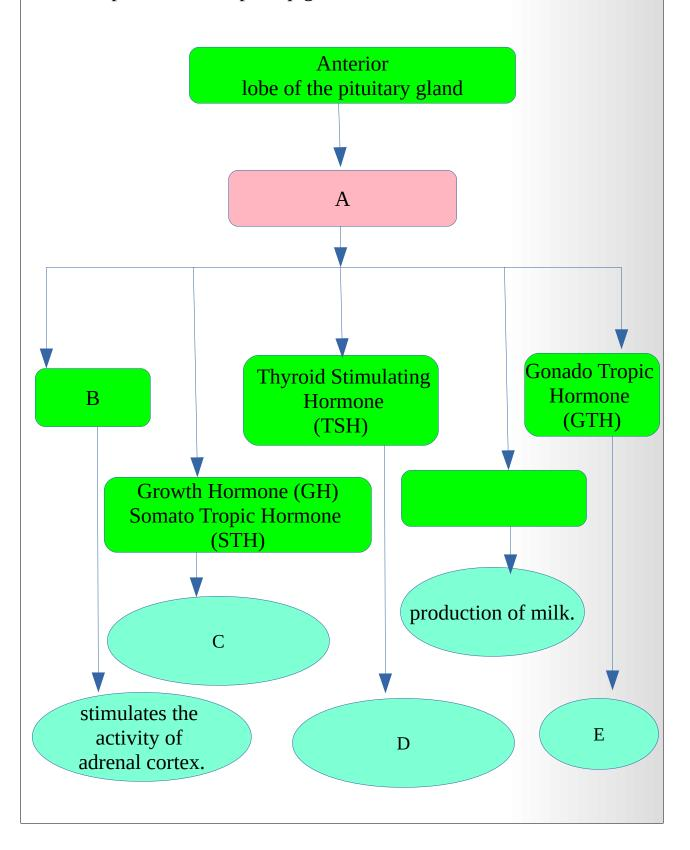
Analyse the figure shown below and answer the following questions.



- A Identify the part labelled as A and where it is found?
- B Write down its function.
- Observe the picture given below and answer the following questions.



- A Name the part labelled as P, Q, R, S, T and where it is found?
- B Name the hormones produced by the part labelled as P & R.
- C How do the part labelled as P is connected to Q & R.
- 3 Complete the concept map given below:

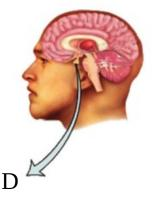


4 Observe the picture shown below and answer the questions.




- a Name the conditions of persons labelled as X and Y.
- b Write down the reasons and symptoms associated with their condition.
- Analyse the statements given below and write down its reasons?

 A Pineal gland is called as "Biological Clock".
- Analyse the figure shown below and answers the following questions.



- A Identify the part labelled as D and where it is found?
- B What is its significance?

Analyse the cartoon given below and answer the following questions.



a Write down the name, causes and symptoms of his health problem.

