ICSE Board Class X Biology Board Paper 2008 (One hour and a half)

General Instructions:	Total Marks: 80
-----------------------	-----------------

- 1. Answers to this paper must be written on the paper provided separately.
- 2. You will **not** be allowed to write during the first **15** minutes. This time is to be spent in reading the question paper.
- 3. The time given at the head of the paper is the time allotted for writing the answers.
- 4. Attempt all questions from Section I and any four questions from Section II.
- 5. The intended marks of questions or parts of questions are given in brackets [].

SECTION I (40 Marks)

Attempt **all** questions from this section.

Question 1

(a) Name the following

aj	INd	ше	uie	IOHOW	ing:							
	(i)	A	mem	brane	which	disap	pears	during	late	pro	phas	e.

- (ii) A fluid which occupies the larger cavity of the eyeball behind the lens.
- (iii) The ground substance present in a chloroplast.
- (iv) A specific part of a chromosome which determines hereditary characteristics.

[5]

(v) A neurotransmitter stored at the terminal end of the axon.

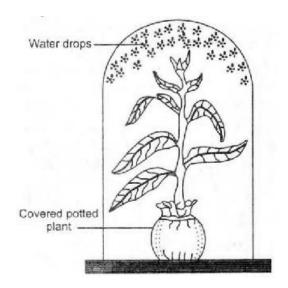
(b) The following paragraph is related to absorption of water from the soil. Copy and complete the following paragraph by selecting the correct words from those given in the box. You may **use** the term only once.

Evacmosis Hypertonic Osmosis Isotonic Hypotonic Cortical Endosmosis

Exosmosis, Tryper tome, osmosis, isotome, trypotome, dortreat, Endosmosis	
	_
Water enters the root hair from the soil by the process of This is because	the
solution in the soil is, whereas the cell sap in the root hair cell is The solution is the soil is	Γhe
water then passes through the cells by cell to cell and reaches the xylen	n of
the root.	[5]

(c) Given below are sets of 5 terms each. Without changing the first term , rearrant remaining four, so as to be in logical sequence as per the directions given in brofor each. One has been done for you as an example.	_
Example: Pathogen , active immunity, produces antibodies, lymphocytes, antigen (defence mechanism of the body) Answer: Pathogen → antigen → lymphocytes → produces antibodies → immunity	active
(i) Destarched plant , iodine added, washed in water, a leaf boiled in alcohol, in sunlight (testing for presence of starch)	placed
(ii) Interphase , Anaphase, Prophase, Telophase, Metaphase (sequential stakaryokinesis)	ges in
(iii) Seminiferous tubule , penis, urethra, epididymis, vas deferens (course of p of sperms in man)	assage
(iv) Pinna , cochlea, tympanum, ear ossicles, auditory canal (route through vibrations of sound enter the ear)	which
(v) Soil water , xylem, cortex, endodermis, root hair (conduction of water)	[5]
 (d) State whether the following statements are True or False. If False, rewr correct form of the statement by only changing the last word of the statement. (i) The alpha cells of the pancreas secrete insulin. (ii) Duplicated chromosomes remain attached at a point termed centrosome. (iii) The number of pairs of autosomes in man is 22. (iv) Penicillin obtained from a fungus is an example of an antibody. 	ite the
(v) Plants which manufacture their own food are termed heterotrophs.	[5]
 (e) Given below is an example of a particular structure and its special functional a e.g. Glomerulus and ultrafiltration. On a similar pattern, complete the following: (i) Corpus luteum and (ii) Iris of the eye and (iii) Seminal vesicle and 	
(iv) Phloem and (v) Eustachian tube and	[5]

(f) Given below is an experimental setup to study a particular process.



- (i) Name the process being studied.
- (ii) Explain the process named in (i) above.
- (iii) Why is the pot covered with a plastic sheet?
- (iv) Mention one way in which this process is beneficial to the plant.
- (v) Suggest a suitable control for this experiment.

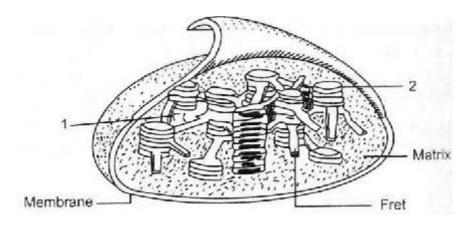
- **(g)** Given below are incomplete explanations of certain biological processes/terms where a key word has been left out. **Rewrite** the completed explanation by **inserting** the key word in the space indicated by '^'.
 - (i) Birth rate is the number of '^' births per thousand of the population per year.
 - (ii) Photolysis is the splitting of water molecules into hydrogen ions and hydroxyl ions in the presence of '^' and light.
 - (iii) Vaccine is a preparation consisting of '^' microbes which help to build immunity in the human body.
 - (iv)Osmosis is the movement of water molecules from its region of high concentration to its region of low concentration through a '^' membrane.
 - (v) Antiseptics are chemical substances applied to the '^' to destroy or prevent the growth and multiplication of harmful microbes. [5]
- **(h)** Briefly explain the following terms:
 - (i) Destarched plant
 - (ii) Phenotype
 - (iii) Death rate
 - (iv) Power of accommodation of the eye
 - (v) Natural immunity

SECTION II (40 Marks)

Attempt any four questions from this section.

Question 2

(a) Given below is a diagrammatic representation of the internal structure of an organelle found in a plant cell. Study the same and then answer the questions which follow.

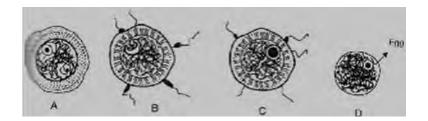


- (i) Identify the organelle.
- (ii) Name the physiological process occurring in this organelle.
- (iii) Mention one way in which this process is beneficial to man.
- (iv) Name the phases of the process occurring in the part labelled '1' and '2'.
- (v) A chemical substance 'NADP' plays an active part in one of the phases. Give the expanded form of NADP and state its role in the above process.
- (vi) Represent the physiological process mentioned in (ii) above in the form of a chemical equation. [5]
- **(b)** Give the technical/biological term for the following:
 - (i) Onset of menstruation in a young girl around the age of 13 years.
 - (ii) Eye defect occurring in old people whereby they are unable to see near objects.
 - (iii) The mucous membrane lining the uterus.
 - (iv) The process of conversion of ADP to ATP during the first phase of photosynthesis.
 - (v) The point of contact between two neurons.
 - (vi) Protective membranes covering the human brain and spinal cord.
 - (vii) Respiratory openings found on the stem of woody plants.
 - (viii) The process by which white blood cells engulf harmful microbes.
 - (ix) The process of mixing of two different substances/molecules.
 - (x) Exudation of sap from the injured parts of the plant.

- **(a)** Draw a diagram of the human eye as seen in a vertical section and label the part which suits the following functions/descriptions:
 - (i) The layer which prevents the reflection of light.
 - (ii) The structure which alters the focal length of the lens.
 - (iii) The region of distinct vision.
 - (iv) The part which transmits the impulse to the brain.
 - (v) The outermost transparent layer in front of the eye lens.
 - (vi) The fluid present in the anterior part of the eye in front of the eye lens. [5]
- **(b)** Complete the following table by filling in the blanks 1 to 10 with the appropriate terms:

GLAND	SECRETION	FUNCTION/EFFECT ON BODY
1	Testosterone	2
Adrenal	3	4
5	6	Influences metabolism of cells
Lachrymal	7	8
9	Growth hormone	10

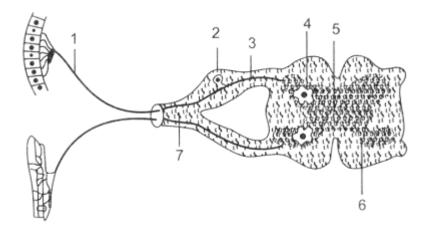
(a) Given below are diagrams showing different stages in the process of fertilisation of an egg in the female reproductive tract.



- (i) Use the letters given below each diagram to show the correct order in the process of fertilisation.
- (ii) Where in the female reproductive system does this process normally take place?
- (iii) What is the biological term for the product of fusion?
- (iv) What is the chromosome number of (1) the egg (2) the fused product?
- (v) Draw a neat labelled diagram of a mature human sperm. [5]

- **(b)** Differentiate between the following on the basis of what is given in brackets:
 - (i) Myopia and hypermetropia (condition of eyeball)
 - (ii) Rods and cones (pigment present)
 - (iii) Tonoplast and plasma membrane (location)
 - (iv) Wall pressure and turgor pressure (explain briefly)
 - (v) DPT and BCG (expanded form of the vaccine)

(a) The diagram given below depicts the cross section of the spinal cord. Study the same and then answer the questions which follow:

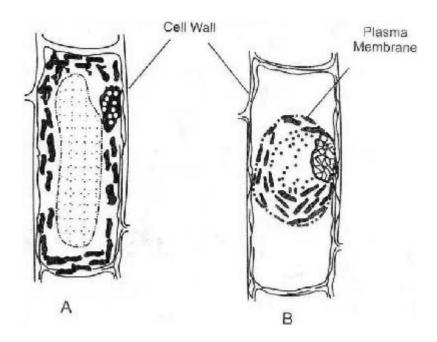


- (i) Name the process which is being depicted.
- (ii) Name the parts labelled 2, 5 and 6.
- (iii) Name the cells in contact with the part labelled '1'.
- (iv) What is the function of the parts labelled 3, 4 and 7? What is the technical term given to the pathway represented by 3, 4 and 7?
- (v) How does the arrangement of cells in the spinal cord differ from that in the brain? [5]

(b)

- (i) Mention any three functions of the Red Cross.
- (ii) Name any two microbes which cause diseases in man. In each case, give an example of disease caused by them.
- (iii)Mention three reasons why the growth of population has not been appreciably checked in India. [5]

(a) Given below are diagrams of plant cells as seen under the microscope after having been placed in two different solutions.



- (i) What is the technical term for the condition of
 - 1. Cell A

- 2. Cell B
- (ii) From the solutions given in brackets (water, strong sugar solution, 1% salt solution), name the solution into which
 - 1. Cell A and 2. Cell B was placed before being viewed under the microscope.
- (iii)Under what conditions in the soil will the root hair cell resemble 1. Cell A and 2. Cell B?
- (iv) Name the pressure responsible for the movement of water from the root hair cell to the xylem of the root. How is it set up?
- (v) Name the pressure which helps in the movement of water up the xylem of the root. [5]

(b)

- (i) Explain the following terms:
 - (1) Mutation (2) Homologous chromosomes (3) Alleles
- (ii) Give the dihybrid ratio. Name and state the law which explains the same.
- (iii) Mention three main reasons for the sharp rise in 'human population' in the world.

(a)

(i) Draw a diagram of the nucleus of a cell, having chromosome number 6, as it would appear in the metaphase stage of mitosis and label the following parts in the diagram:

1. Aster

2. Achromatic spindle

3. Chromatid

- 4. Centromere
- (ii) Mention the difference between mitosis and meiosis with reference to
 - 1. Number of daughter cells formed at the end of the division.
 - 2. The chromosome number of the daughter cells formed.

[5]

- **(b)** Account for the following briefly:
 - (i) The pituitary gland is known as the 'master gland'.
 - (ii) Animals owe their existence to chlorophyll.
 - (iii) Twins may or may not be identical.
 - (iv) Herbaceous plants growing in well-watered soils are found to wilt on a hot day.
 - (v) Throat infections can lead to ear infections.